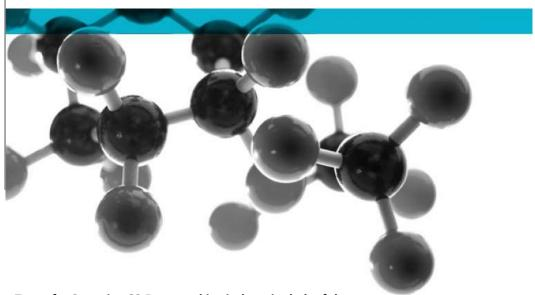


EN 1634-3: 2004

Smoke control test for door and shutter assemblies



Test of: Superior 60 Drop seal in timber single leaf doorset

Sponsor: C.C.E. Costruzioni Ermetiche srl

Via Dell'artigianta 16 35010, Villa Del Conte (PD)

Italy

Document Reference: WYC 501934/01Rev1

Issue Date: 16/11/2021

Copy: 1

Issue No.: 2

Page 1





Contents

Page No.

| Resi | lits of Test: WTC501934/01/Rev1/A | 3 |
|------|--|----|
| Resu | ults of Test: WYC501934/01/Rev1/B | 4 |
| 1. | Introduction | 5 |
| 2. | Specimen verification | 5 |
| 2.1. | Conditioning | 5 |
| 2.2 | Sampling | 5 |
| 3 | Description of supporting construction | 6 |
| 4. | Description of Specimen Construction | 6 |
| 5. | Pre-test measurements | 9 |
| 5.1 | Operational check | 9 |
| 5.2 | Retention forces | 9 |
| 5.3 | Leaf/frame gaps | 9 |
| 6 | Limitations | 10 |
| 7 | Conclusions | 10 |

Document No.:

Sponsor:

WYC501934/01/Rev1

Author: Jamie Nelson

C.C.E. Costruzioni Ermetiche srl

Page No.:

Issue Date: Issue No.: 2 of 10 18/11/2021

2







Results of Test: WYC501934/01/Rev1/A

C.C.E. Costruzioni Ermetiche srl

Via Dell'artigianta 16 35010, Villa Del Conte (PD) Italy

This document confirms that performance testing was conducted on 28th June 2021. Testing was conducted to BS EN 1634-3: 2004 Incorporating corrigendum no. 1 Fire resistance and smoke control tests for door and shutter assemblies, openable windows and elements of building hardware – Part 3: Smoke control test for door and shutter assemblies.

The following results were achieved:

| Product tested | Threshold seal: Superior 60 Drop seal | | | | | |
|--|---------------------------------------|---------------------|------|------|--|--|
| Test Detail | Pre 100,000 cycles (TS 21) | | | | | |
| | Summary of testing procedure Result | | | | | |
| BS EN | Leakage (m³/h) | Leakage (m³/m/h) | | | | |
| Results under positive chamber (door leaf opening away from chamber) Results under negative chamber (door leaf opening away from chamber) | | 50 | 2.63 | 2.84 | | |
| | | 25 | 0.94 | 1.02 | | |
| | | 10 | 0.38 | 0.41 | | |
| | | 50 | 4.79 | 5.17 | | |
| | | 25 | 1.86 | 2.01 | | |
| | | 10 | 0.85 | 0.92 | | |

Testing was carried out at ambient temperature only: temperature of the test chamber was measured using a calibrated digital thermometer before and after testing.

The perimeter length of gap was 0.926m

Rev1 - Sampling report removed as requested by client

Issued by: Jamie Nelson Technical Officer

Authorised by:
Lee Grant-Riach
Lead Technical Officer
Issue date: 18th November 2021

Warringtonfire (UK) Ltd (Part of the Element Group)

Chiltern House Stocking Lane, Hughenden Valley, High Wycombe, HP14 4ND, UK.

Tel: 01494 569800 Fax: 01494 564895

Web: www.Warringtonfire.com Email: europe@bmtrada.com

This document is confidential and remains the property of Warringtonfire (UK) Ltd







Results of Test: WYC501934/01/Rev1/B

C.C.E. Costruzioni Ermetiche srl

Via Dell'artigianta 16 35010, Villa Del Conte (PD) Italy

This document confirms that performance testing was conducted on 8th July 2021. Testing was conducted to BS EN 1634-3: 2004 Incorporating corrigendum no. 1 Fire resistance and smoke control tests for door and shutter assemblies, openable windows and elements of building hardware – Part 3: Smoke control test for door and shutter assemblies.

The following results were achieved:

| Product tested | Threshold seal: Superior 60 Drop seal | | | | | |
|--|---------------------------------------|----|------|------|--|--|
| Test Detail | Pre 100,000 cycles (TS 21) | | | | | |
| | Summary of testing procedure Result | | | | | |
| BS EN 1634-3: 2004 Pressure (Pa) Leakage (m³/h) Lea (m² | | | | | | |
| Results under positive chamber (door leaf opening away from chamber) Results under negative chamber (door leaf opening away from chamber) | | 50 | 3.45 | 3.73 | | |
| | | 25 | 1.82 | 1.97 | | |
| | | 10 | 0.89 | 0.96 | | |
| | | 50 | 2.87 | 3.10 | | |
| | | 25 | 2.11 | 2.28 | | |
| | | 10 | 0.90 | 0.97 | | |

Testing was carried out at ambient temperature only: temperature of the test chamber was measured using a calibrated digital thermometer before and after testing.

The perimeter length of gap was 0.926m

Rev1 - Sampling report removed as requested by client

Issued by: Jamie Nelson Technical Officer Authorised by:
Lee Grant-Riach
Lead Technical Officer
Issue date: 18th November 2021

Warringtonfire (UK) Ltd (Part of the Element Group)

Chiltern House Stocking Lane, Hughenden Valley, High Wycombe, HP14 4ND, UK.

Tel: 01494 569800 Fax: 01494 564895

Web: www.Warringtonfire.com Email: europe@bmtrada.com

This document is confidential and remains the property of Warringtonfire (UK) Ltd







1. Introduction

In Accordance with the CERTIFIRE Technical Schedule TS21 the specimen was initially tested to BS EN 1634-3:2004 incorporating corrigendum no. 1 on 28th June 2021.

The specimen was subjected to 100,000 cycles according to the CERTIFIRE Technical Schedule TS21 test method from 28th June 2021 to 5th July 2021.

On completion of the cycles, the specimen was again tested to BS EN 1634-3:2004 incorporating corrigendum no. 1 on 8th July 2021.

The specimen was configured as a single leaf, single acting doorset. The specimen was installed opening out of the test chamber. In accordance with BS EN 1634-3: 2004 section 10.1.1, the leaf was pre-cycled before the smoke leakage test (See section 5.1 for further details).

2. Specimen verification

The doorset was constructed at Warringtonfire according to the CERTIFIRE Technical Schedule TS21 specification, and was delivered to the smoke leakage laboratory on 21st June 2021. The component parts of the specimen were identified based on nominal information provided by the sponsor. These details are outlined in the specimen construction section of this report (section 4).

2.1. Conditioning

The specimen was made from hygroscopic materials and was conditioned for at least 72 hours at an average temperature between 17°C and 21°C. Relative humidity was between 48% and 51%.

2.2 Sampling

Sampling details held on file by Warringtonfire

WYC501934/01/Rev1 5 of 10 Document No.: Page No.: 18/11/2021 Author: Jamie Nelson Issue Date: 2 Sponsor: C.C.E. Costruzioni Ermetiche srl Issue No.:







3 Description of supporting construction

The partition was constructed of nominal 90mm x 45mm timber study at 600mm centres with one layer of 12.5mm plasterboard on each face. The stud wall is taken to be of a standard wall construction.

The specimen was fixed with 4No. 5 x 80 screws per jamb.

The gap between the specimen and supporting construction was nominal 10mm, this gap was tightly packed with mineral wool and capped with intumescent mastic on both sides to create an impermeable barrier.

4. Description of Specimen Construction

The overall frame dimensions were 1000mm wide x 2095mm high x 78mm deep. The leaf dimensions were 926mm wide by 2040mm high x 44mm thick. The specimen was latched for the tests.

Door Leaf

| | | Material/type | Dimensions (mm) | Density (kg/m³) |
|------------------|--|-------------------------------------|-----------------|--------------------|
| Stiles | | Softwood | 38 x 34 | ** |
| Rails | | Softwood | 38 x 34 | ** |
| | | Softwood | 38 x 34 | ** |
| Core | | Falcon Strebord particleboard core* | 38 thick | 530* |
| Facings | | MDF | 3 thick | ** |
| | | Oak Veneer* | - | - |
| Lippings | | Oak On vertical edges only | 6 thick | 640* |
| Adhesive Facings | | Rakol 450R PU* | - | - |
| Lippings | | Rakol 450R PU* | - | - |

^{*} As stated by sponsor, not checked by laboratory







1762

^{**}no further details provided by sponsor



Door Frame

| | Material/type | Dimensions (mm) | Density (kg/m³) |
|--|---|--------------------|--------------------|
| Head & jambs (with integral stop) Sapele* | | 78 x 45 | 620* |
| Rebate | Single type | 48 x 13 | - |
| Threshold | Oak* | 79 x 15 | 640* |
| Joints | Butt joint, fixed with 2No. 5mm x 80mm screws | - | - |
| Adhesive | Everbuild 502 PVA* | - | - |

^{*}as stated by sponsor, not checked by laboratory

Hardware

| | Make/type | Size (mm) | Fixing details (dimensions in mm) |
|-------------------------|---|------------------------|--|
| Hinges | 3No. Nico Load-Pro lift off hinges (Ref. 4718LHFS5 CF 769)* | 98 x 32 blade size | 6No. 4.5 x 50 screws into leaf 6No. 4.5 x 30 screws into frame |
| Locking mechanism | Winkhaus (Ref. AV2 M105301) | 20 wide x 1770 high | 12No. 4 x 50 screws |
| Keeps – upper and lower | Winkhaus | 152 x 40 | 4No. 3.3 x 25 screws |
| Centre keep | Winkhaus | 250 x 40 | 3No. 3.3 x 25 screws |
| Handles | Fab & Fix Windsor* | 120 lever length | 2No. M5 x 55 machine srews |
| Cylinder | UAP (Ref. KIN 35T/35NAS)* | 70 length | No. M5 x 55 machine srew |
| Eye viewer | UAP (Ref. CVPLSSS)* 12mm wide angle* | 26ø | Self thread |
| Closer | Arrone (Ref. AR3500)* Disconnected for cycles | 250 x 44 | As per manufacturers instructions |

^{*} As stated by sponsor, not checked by laboratory

Document No.:WYC501934/01/Rev1Page No.:7 of 10Author:Jamie NelsonIssue Date:18/11/2021Sponsor:C.C.E. Costruzioni Ermetiche srlIssue No.:2





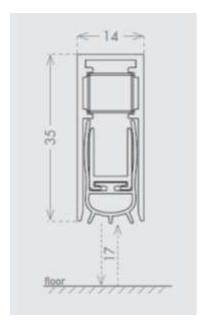


Perimeter Sealing detail

| | | Make/type | Size (mm) | Location |
|-----------------------------|--|---|-----------|--------------------------------------|
| Door Edges | | None present | - | - |
| Frame Head and reveal jambs | | Fire and Acoustic Seals (Ref. FAS35)* Taped for test | 11 x 5 | Rebate platform / upstand |
| | | Pyroplex (Ref. 8700)* Taped for test | 15 x 4 | In cut out on rebate platform |
| Threshold | | C.C.E Superior 60 dropseal | 14 x 35 | Fixed into cut out at bottom of leaf |
| Seal continuity | | Uninterupted by hardware | - | - |

^{*} As stated by sponsor, not checked by laboratory

Superior 60 drop seal



Document No.:WYC501934/01/Rev1Page No.:8 of 10Author:Jamie NelsonIssue Date:18/11/2021Sponsor:C.C.E. Costruzioni Ermetiche srlIssue No.:2







5. Pre-test measurements

5.1 **Operational check**

Operability test of 10 manual cycles was completed on the leaf in accordance with BS EN 1634-3: 2004 section 10.1.1.

| Minimum angle of opening | 30° |
|-------------------------------------|-----|
| Number of operation cycle completed | 10 |

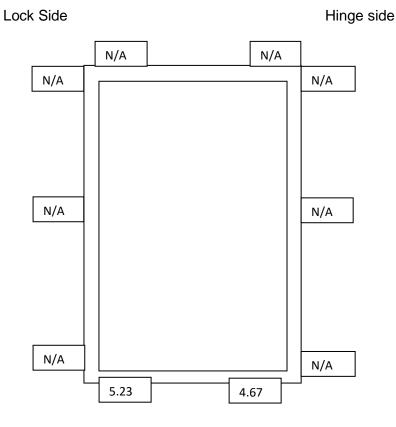
5.2 **Retention forces**

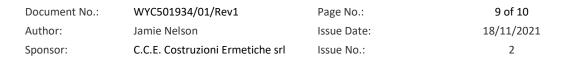
Measured in accordance with BS EN 1634-3: 2004 section 10.1.2.

| Opening Forces | |
|-------------------------|--|
| 18.7N @ handle position | |

5.3 Leaf/frame gaps

The gaps were measured before testing commenced - See diagram below (Gaps were measured within 20mm from corners and at the centre of stiles) - All measurements given in mm.











6 Limitations

- The results only relate to the behaviour of the specimen submitted for test, as described in the Technical Specification (Section 5), and under the particular conditions of test.
- The results are not intended to be the sole criteria for assessing the smoke leakage performance of the element in use nor do they necessarily reflect the actual behaviour once installed on site.
- The specification and interpretation of test methods are the subject of ongoing development and refinement. Changes in associated legislation may also occur. For these reasons it is recommended that the relevance of test reports over 5 years old should be considered by the user. WARRINGTONFIRE will be able to offer a review of the procedures adopted for a particular test to ensure that they are consistent with current practices.
- The results are solely for use by the sponsor and the stated purpose.
- The sponsor cannot rely on information provided without consent from WARRINGTONFIRE.
- Any recommendations are specific to the assignment and the sponsor.
- Extracts from the report are not permitted.

7 Conclusions

A specimen of a single-acting, single leaf timber doorset fitted with Superior 60 drop seal was subjected to tests in accordance with BS EN 1634-3: 2004.

Test Results

| | | | | All results a | t 25 pascals | |
|-------------|-----------|----------------|---|--|---|--|
| Seal Name | Seal type | Seal length | Positive Leakage rate (m³/hr/m) Pre cycle | Positive Leakage rate (m³/hr/m) Post cycle | Negative Leakage rate (m³/hr/m) Pre cycle | Negative Leakage rate (m³/hr/m) Post cycle |
| Superior 60 | Threshold | 0.926m | 1.02 | 1.97 | 2.01 | 2.28 |

Document No.:WYC501934/01/Rev1Page No.:10 of 10Author:Jamie NelsonIssue Date:18/11/2021Sponsor:C.C.E. Costruzioni Ermetiche srlIssue No.:2



