# Test Report No. 11-000305-PR02 (PB23-Z29-G03-04-en-01)



This is a translation of the test report 11-000305-PR02 (PB23-Z29-G03-04-de-01) dated 4 July 2011

Date 03 August 2011

Client C.C.E. srl

Costruzioni Chiusure Ermetiche

Via dell' Artigianato 16

35010 Villa del Conte (PD)

Italy

**Order** Determination of the sound reduction index R

according to

EN ISO 10140-1 : 2010, EN ISO 10140-2 : 2010

Rating according to EN ISO 717-1:

1996+A1:2006

**Object** Floor seal type"15/28 ASPLU-F1 sil. " in a

high-performance sound insulating doorset

Contents 1 Object

2 Procedure

3 Detailed results

4 Instructions for use

Data sheet (1 page)

Total 8 pages



Page 2 of 8

Test report 11-000305-PR02 PB23-Z29-G03-04-en-01 dated 03 August 2011

Client C.C.E. srl

Costruzioni Chiusure Ermetiche, 35010 Villa del Conte (PD), Italy



## 1 Object

## 1.1 Description of test specimen

**Building element** Floor seal in a high-performance sound insulating doorset

Product designation 15/28 ASPLU-F1 sil.

Floor seal, hinge-side activation,

screw-fastened into sealing groove, mechanism with 2 contact

pressure points

Type\* 15/28 ASPLU-F1 sil.

Dimensions of casing 15 mm × 28 mm x 959 mm

(Width / Height / Length)

Material of casing\* Aluminium

Material of gasket of floor seal \* Silicone

Length of gasket Corresponds to frame rebate dimensions at floor (the frame

rebate dimensions - nominal opening width are: 966 mm)

Groove width 15.2 mm
Groove depth 28.0 mm

Air gap / travel of seal 5.0 mm - 5.25 mm
Residual closing travel at start of on lock side: 140 mm

activation

Installation floor seal screw fastened flush with groove platform Floor The floor seal operates against a flat steel bar

Joint depth 57 mm

**Doorset** Base leaf 47 mm multilayer door leaf with single rebate, over-

lap and frame seal.

Reinforcements made from lead, sheet steel and heavy-duty

bituminous material.

Steel sheet lining on both sides, coated with heavy-duty bituminous material, resp. chip board, cavities filled with absorp-

tion material.

Linings taper towards the floor joint

Size of door leaf 985 mm × 1985 mm

Thickness of doorset At top 200 mm, at bottom 57 mm

Seals TPE cavity lip seal in frame and door leaf. Plastic sealant is

applied to either side of seals at top and on sides. This side

sealing starts at a height of 10 mm above floor.

Frame Timber wrap-around frame

Design 25 mm Multiplex reinforced with lead and sheet steel, con-

necting joint of frame fully filled with foam and sealed on either

side with plastic sealant.

Page 3 of 8

Test report 11-000305-PR02 PB23-Z29-G03-04-en-01 dated 03 August 2011

Client C.C.E. srl

Costruzioni Chiusure Ermetiche, 35010 Villa del Conte (PD), Italy



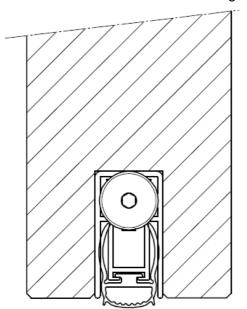
The description is based on inspection of the test specimen at the **ift** Laboratory for Building Acoustics. Item designations/ numbers as well as material specifications were given by the client. (Further manufacturer data marked with \*).)

# 1.2 Mounting in test rig

- The frame was mounted by the ift Laboratory for Building Acoustics flush with the source room side of partition's test opening of the door test rig "Z", with suppressed flanking transmission according to EN ISO 10140-5:2010; the test rig features an insert frame with 5 cm continuous separating joint which is sealed in the test opening with permanently flexible closed-pore sealant.
- The high-performance sound insulation unit is described in Clause 1 "Object". The acoustic separation of the test rig was not bridged.
- The test opening was arranged with the bottom door edge being close to the floor.
- The door leaf was attached to the frame, both sides of the functional joint were additionally sealed on the sides (except side with 10 mm distance from bottom) and the top using elastic sealant, to prevent leakage through the functional joints at the top and the side.

## 1.3 Representation of test specimen

The structural details were examined solely on the basis of the characteristics to be classified. The illustrations are based on unchanged documentation provided by the client.



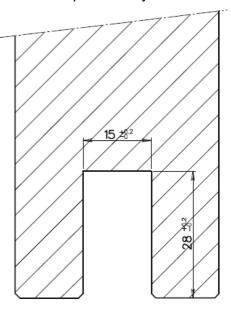


Figure 1 Sectional drawing 15/28 ASPLU-F1 sil.

Page 4 of 8

Test report 11-000305-PR02 PB23-Z29-G03-04-en-01 dated 03 August 2011

Client C.C.E. srl

Costruzioni Chiusure Ermetiche, 35010 Villa del Conte (PD), Italy



### 2 Procedure

## 2.1 Sampling

Sampling The samples were selected by the client.

Quantity

Manufacturer CCE s.r.l.

Manufacturing plant Villa del Conte (PD)

Date of manufacture / April 2011

Date of sampling

Responsible for sampling Mr. Geron

Delivery to **ift** 5. May 2011 by the client

ift registration number 30233/019

#### 2.2 Procedure

Goal of the investigation Test of the acoustic suitability of a lowerable floor seal type

" 15/28 ASPLU-F1 sil. " for doors

**Basis** 

EN ISO 10140-1:2010 Acoustics; Laboratory measurement of sound insulation of

building elements - Part 1: Application rules for specific prod-

ucts (ISO 10140-1:2010)

EN ISO 10140-2:2010 Acoustics; Laboratory measurement of sound insulation of

building elements - Part 2: Measurement of airborne sound in-

sulation (ISO 10140-2:2010)

EN ISO 717-1: 1996 + A1:2006 Acoustics; Rating of sound insulation in buildings and of

building elements - Part 1: Airborne sound insulation

Correspond/s to the national German standard/s:

DIN EN ISO 10140-1:2010-12, DIN EN ISO 10140-2:2010-12 and DIN EN ISO 717-1:

2006-11

the below stated deviations.

Deviations The test setup was installed to determine the sound transmis-

sion through the floor joint. There fore a high-performance acoustic door leaf was mounted into a special frame and the top

and side functional joints were sealed.

Test noise Pink noise

Measuring filter One-third-octave band filter

Page 5 of 8

11-000305-PR02 PB23-Z29-G03-04-en-01 dated 03 August 2011 Test report

Client C.C.E. srl

Costruzioni Chiusure Ermetiche, 35010 Villa del Conte (PD), Italy



Background noise The background noise level was not measured in the receiving

room. No correction of sound insulation with background noise

level was done.

Maximum sound insulation Maximum sound insulation of the test setup for the floor seal

was determined on the basis of the high-performance sound insulation door leaf described in Section 1. The difference between sound insulation and maximum sound insulation of the test setup is partly below 15 dB. It was corrected by calculation according to DIN EN ISO 10140-2 Annex B. The diagram an-

nexed plots the maximum sound insulation.

Measurement of

reverberation time arithmetical mean: two measurements each of 2 loudspeaker

and 3 microphone positions (total of 12 independent measure-

ments).

 $A = 0.16 \cdot \frac{V}{T}$  in m<sup>2</sup> Measurement equation A

Measurement of sound level

difference Minimum of 2 loudspeaker positions and rotating microphones

 $R = L_1 - L_2 + 10 \cdot \lg \frac{S}{\Lambda}$  in dB Measurement equation R

### LEGEND / KEY

equivalent absorption area in m<sup>2</sup>

Sound pressure level source room in dB  $L_1$ 

Sound pressure level receiving room in dB

Sound reduction index in dB Т Reverberation time in s

Volume of receiving room in m<sup>3</sup>

Testing area of the specimen in m<sup>2</sup>

Page 6 of 8

Test report 11-000305-PR02 PB23-Z29-G03-04-en-01 dated 03 August 2011

Client C.C.E. srl

Costruzioni Chiusure Ermetiche, 35010 Villa del Conte (PD), Italy



## 2.3 Test equipment

Device	Туре	Manufacturer
Integrating sound meter	Type Nortronic 830	Norsonic-Tippkemper
Microphone preamplifiers	Type 1201	Norsonic-Tippkemper
Microphone units	Type 1220	Norsonic-Tippkemper
Calibrator	Type 1251	Norsonic-Tippkemper
Dodecahedron loudspeakers	Own design	-
Amplifier	Type E120	FG Elektronik
Rotating microphone boom	Own design / Type 231-N-360	Norsonic-Tippkemper

The **ift** Laboratory for Building Acoustics participates in comparative measurements at the Physikalisch-Technische Bundesanstalt (PTB) in Braunschweig every three years, the last one was in April 2010. The sound level meter used, Series No. 17956, was calibrated by the Dortmund Eichamt (calibration agency) on 16 September 2009. The calibration is valid until 31 December 2011.

## 2.4 Testing

Date 06 May 2011

Test engineer Markus Schramm

#### 3 Detailed results

The values of the measured sound reduction index of the high-performance sound insulating doorset with the tested floor seal are plotted as a function of frequency in the annexed data sheet and tabled.

As per EN ISO 717-1 the weighted sound reduction index  $R_w$  and the spectrum adaptation terms C and  $C_{tr}$  for the frequency range 100 Hz to 3,150 Hz obtained by calculation are as follows:

$$R_w (C; C_{tr}) = 51(-2; -1) dB$$

According to EN ISO 717-1 the following additional spectrum adaptation terms are obtained:

$C_{50-3150}$	=	- dB	$C_{100-5000} =$	-1 dB	$C_{50-5000} =$	- dB
C <sub>tr.50-3150</sub>	=	- dB	$C_{tr,100-5000} =$	-1 dB	$C_{tr,50-5000} =$	- dB

e-Prü-1304-de/ 06-11 / 629

Page 7 of 8

Test report 11-000305-PR02 PB23-Z29-G03-04-en-01 dated 03 August 2011

Client C.C.E. srl

Costruzioni Chiusure Ermetiche, 35010 Villa del Conte (PD), Italy



### 4 Instructions for use

The ift guidance sheet "Conditions and notes for the use of ift test documents" applies.

## 4.1 Validity

The data and results given relate solely to the tested and described specimen. Testing for sound insulation does not allow any statement to be made on any further characteristics of the present construction regarding performance and quality.

## 4.2 Test report is not an evidence of suitability/verification of applicability

This test report is not an evidence of suitability/verification of applicability as per DIN 4109: 1989-11

It does not contain a calculated value.

### 4.3 Test standards

The standard series EN ISO 10140:2010 supersedes those, until the respective date, applicable parts of the standard series EN ISO 140 which describe laboratory tests. According to the two standard series, the test methods are identical.

ift Rosenheim03 August 2011

Dr. Joachim Hessinger, Dipl.-Ph Head of Testing Department

Building Physics

 $Markus\ Schramm,\ M.Eng.,\ Dipl.-Ing.\ (FH)$ 

Operating Testing Officer Building Acoustics

# Sound reduction index according to ISO 10140 - 2

Laboratory measurements of airborne sound insulation of building elements

Client: C.C.E. srl

Costruzioni Chiusure Ermetiche, 35010 Villa del Conte (PD) (Italy)

Product designation 15/28 ASPLU-F1 sil.



#### Design of test specimen

Floor seal in a high-performance sound insulating doorset

Dimensions of casing (w x h x l)

15 mm × 28 mm x 959 mm

Activation hinge-side

Air gap / travel of seal 5.0 mm - 5.25 mm

Length of gasket Corresponds to frame rebate di-

mensions at floor

Dimensions of groove 15.2 mm x 28.0 mm

Mounting floor seal screw fastened flush into

sealing groove

Test date 06 May 2011

 $1.010 \text{ m} \times 2.010 \text{ m} = 2.03 \text{ m}^2$ Test opening

Partition wall Concrete double wall,

insert frame

Test noise pink noise

 $V_S = 101 \text{ m}^3$ Volumes of test rooms

 $V_r = 67.5 \text{ m}^3$ 

Maximum sound reduction index

 $R_{w.max}$  = 58 dB (related to test surface)

Mounting conditions

Floor seal mounted into an ideal sound insulating

door leaf

Climate in test rooms 18 °C / 48 % RF / 966 hPa

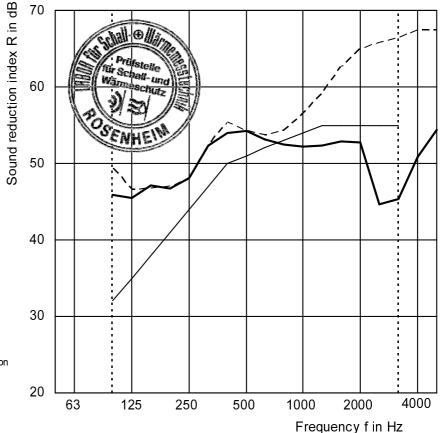
f in Hz R in dB 50 63 80 100 45.9\* 125 45.5\* 160 47.1\* 200 46.7\* 250 48.1\* 315 52.3\* 400 54.0\* 500 54.3\* 630 53.1\* 800 52.4\* 1000 52.2\* 1250 52.3\* 1600 52.9\* 2000 52.7\* 2500 44.6 3150 45.3

\*= Correction with maximum sound reduction Difference ≤ 6dB

50.8

54.4\*

Shifted reference curve Measurement curve; ----- Maximum sound insulation Frequency range corresp. to reference curve as per EN ISO 717-1 70



Rating according to EN ISO 717-1 (in third octave bands):

 $- dB; C_{100-5000} = -1 dB; C_{50-5000}$  $R_w(C;C_{tr}) =$ 51 (-2;-1) dB  $C_{50-3150} =$ 

 $- dB; C_{tr,100-5000} = -1 dB; C_{tr,50-5000} =$  $C_{tr.50-3150} =$ 

Test report No.:11-000305-PR02 (PB23-Z29-G03-04-en-01)

Page 8 of 8

4000

5000

ift Rosenheim, Laboratory for Building Acoustics

03 August 2011

Markus Schramm, M.Eng., Dipl.-Ing. (FH) **Operating Testing Officer** 

- dB